

12,500 DWT / 2 x 250 mt

Vessel name	Built	IMO no.	Flag	Vessel name	Built	IMO no.	Flag
BBC Philippines	12/2023	9963401	Antigua & Barbuda	BBC Rostov	03/2024	9964443	Antigua & Barbuda

Ship's Basics

Туре

Builder Classification Premium Project Carrier Vessel Tweendecker Taizhou Sanfu Shipbuilding, China LR - +100A1, Strengthened for Heavy Cargoes, Container Cargoes in all Holds and on Upper Deck and on all Hatch Covers, Hatch Covers omitted in Holds (No.2), ShipRight ACS(B), *IWS, LI, ECO, +LMC, UMS, with descriptive notes "ShipRight (BWMP (T),SCM,IHM, SERS), Strengthened for Regular Discharge by Grab[30]"

Dimensions & Main Data

Tonnage GT/NT	11,444 / 4,494
Deadweight (summer)	12,500 mt
Length o.a.	147.00 m
Length p.p.	140.00 m
Beam	22.80 m
Max. draft (summer)	8.18 m
Max. speed	15.0 knots
Service speed	14.1 knots
Consumption at sea	14.0 mt + 2 mt for AE fuel per day
Eco speed	12.7 knots
Consumption eco speed	13.8 mt fuel per day
Consumption in port	1.4 mt fuel per day (without crane operations)
	2.5 mt fuel per day (with crane operations)
Fuel on ME	RMG 380 / RME 180 / MGO DMA / MDO DMB
Fuel on AE	MGO DMA
Tank capacities	RMG 380 / RME 180 abt. 773 cbm
	MGO DMA / MDO DMB abt. 158 cbm
	Ballast abt. 5,800 cbm

Freshwater abt. 139 cbm

Hold and Hatch

Hold and Hatch Hatch cover type

Cargo hold capacity Floor space under deck Floor space on deck

2 Holds / 2 Hatches Folding type + 2 pontoons for hold No. 2 17,600 cbm (624,537 cbft) 2,940 sqm (31,654 sqft) 2,180 sqm (23,465 sqft) Deck strengths per sqm On tanktop: 20.0 mt uniform load 25.00 mt in special areas 4.00 mt on tweendeck 4.00 mt on hatchcovers 8.00 mt on pontoon hatchcovers Hold 1: 1 height Hold 2: 2 heights 2 bh / 4 positions

2 x 250 mt Liebherr cranes

500 mt

Portside

Bulkheads

Tweendeck

Cargo Gear

Туре Combinable Situated

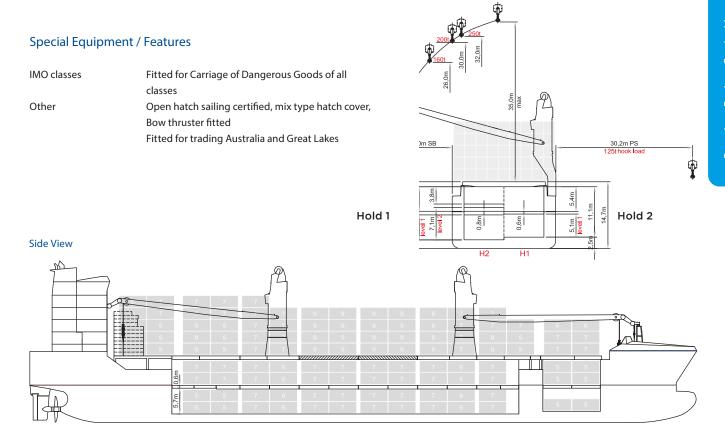
Container Capacity

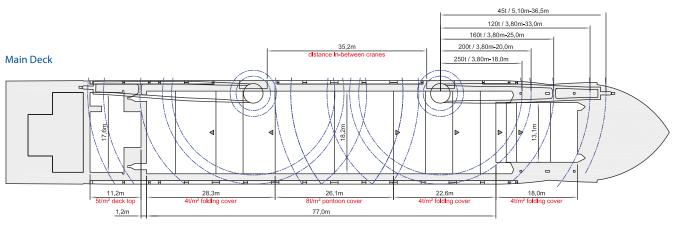
Capacity	20' or 40' + 20'
Hold	320 / 141 / 30
Deck	522/244/0
Total	842 / 385 / 30
TEU at 14 mt	541
Reeferplugs	50 on deck
Stackload	20' / 40'
Hold	90 mt / 120 mt
Deck	50 mt / 65 mt

Propulsion

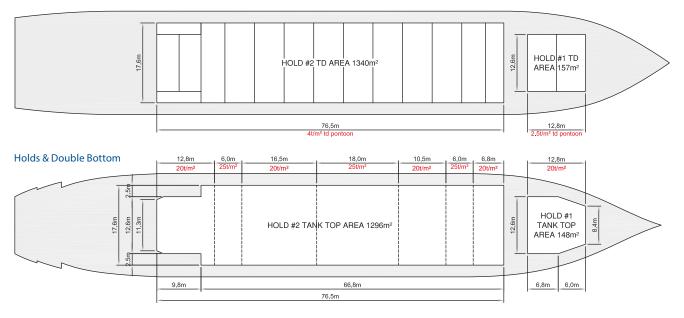
Main Engine Aux.-Engines Propeller

MAN B&W 5G45ME-C9.5 Tier II, 4,800 kW 3 x 580 kW Fixed pitch propeller





Tweendeck



Max. speed is calculated basis 85% MCR, ballast condition, no deck cargo, maximum Beaufort 2, no swell, no adverse currents, clean hull and even keel. Service Speed and consumption at sea is calculated basis 75% MCR, laden condition, no deck cargo, maximum Beaufort 2, no swell, no adverse currents, clean hull and even keel. Service Speed in laden condition. Consumption data assumes reefer plugs and shaft generator disconnected but including AE if no shaft generator is installed. EEXI and CII related adjustments of speed and consumption are not considered. Vessel is burning fuel according to ISO 8217. Intake is always subject to vessel's stability, trim, permissible weights and is subject to regulations of visibility. Lifting capacity of vessel's cranes is subject to vessel's stability and can depend on cargo/ ballast on board. Container data as well as bale capacity assumes twendeck ashore. All details including speed and consumption are given in good faith and are "about" and are given without guarantee. They must not be used as basis for charterparties or contracts without owner's explicit written authority.